

www.lehmann-locks.com

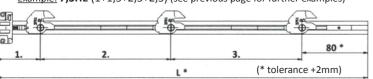
1. Sample unit and SVS3 bar calculation

- Po Requested unit – internal unit height approx. 500mm with pen tray and 3 drawers with various front panel heights

(The bar got three locking brackets only, as the organiser is locked directly by the lock.)

- **7,5 HE**= 1HE+1,5HE+2,5HE+2,5HE = 64mm + 96mm + 160mm + 160mm

Example: **7,5HE** (1+1,5+2,5+2,5) (see previous page for further examples)



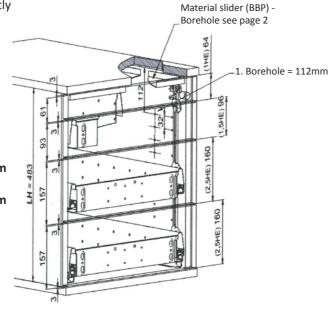
L Bar = 1HE+1,5HE+2x(2,5HE) -**27** = 64+96+160+160-**27** = **453mm LH** Unit height

Ln Onit neight

(internal) = 1HE+1,5HE+2x(2,5HE) + 3 = 64+96+160+160+3 = 483mm

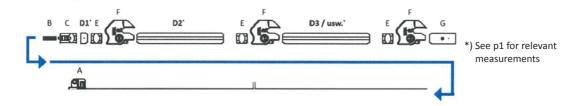
Locking bracket positions

1. (1+1,SHE)-107= 160-107 = **53mm 2.** 2,5HE = **160mm 3.** 2,5HE = **160mm**



2. Shortening the bar and fitting to unit

- 1. Shorten the SVS3 bar (A) *)
- 2. Loosen the bar lock
- 3. Remove relevant parts

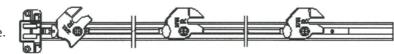


3. Fixing the components

- 1. Rotate one locking bracket (F) by hand
- 2. Push all fitted components upwards until the spring (B) is fully compressed and hold in this position.
- 3. Tighten bar lock (G) with Allen key (AF 1.5).

4. Check function

- 1. O Rotate one locking bracket (F) by hand.
- 2. None of the other locking brackets (F) should be rotatable.
- 3. Rotating the locking brackets should be soft. If this is not the case, move the bar lock (G) to a slightly lower position.



5. Fitting the SVS3 bar

- 1. U Fix the assembled SVS3 bar in the appropriate position.
- 2. Fit the guides, drawers and front panels. The bar is now fixed in place.





ASSEMBLY INSTRUCTIONS SVS3 CENTRAL LOCKING

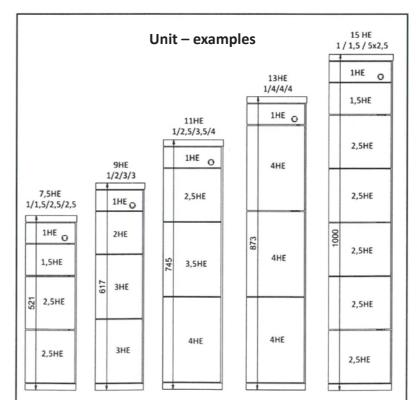


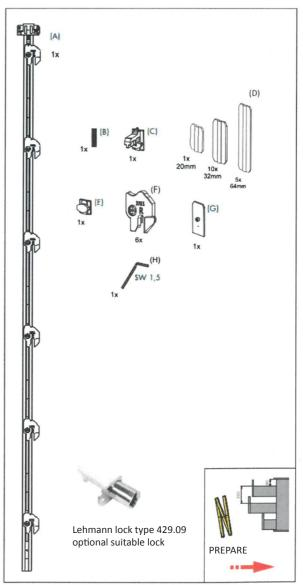
- Generates mutual locking of the drawers
- Prevents more than one drawer being open at the same time
- Tilting, falling over is reduced. Bodily injury, property damage, "clutter" is reduced.
- · For assembly with OrgaAer organiser.
- Multiple drawers can be locked with one lock
- SVS3 anti-tilt bar can also be fitted as a stand-alone fitting without a lock.
- For OrgaAer BBP systems with 32 mm steps.
- Up to 6 drawers and for cabinets up to 1000mm in hight.

→ 32 mm pitch → =

Parts list

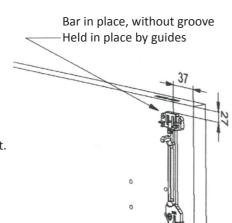
- (A) SVS3 bar (fitted) includes
- (B) Spring
- (C) Locking pin
- (D) Inserts for 32 size units
- (E) Counter bracket
- F) Right-hand locking bracket
- (G) Bar lock with fixing screw
- (H) Allen key





EW 20-2024





Preparation

A groove is not required in the right-hand side of the unit. The dimension of 37mm results by the integrated retaining bracket in the guide fixation

Sample unit for 15 HE bar set

